CONTRACT_PLUS*

DUAL

FASCIABOTTOM

FASCIA TOP

6" POCKET DUAL

POCKET SINGLE

OPEN ROLL

MANUAL & MOTORIZED


× 9"

Ω


Q ROLL A SHADE

SYSTEM DETAILS

MANUAL & MOTORIZED



OPEN ROLL



FASCIA BOTTOM

COMMERCIAL USE

Architectural grade guality to meet the performance requirements of any commercial application in both manual or motorized with enclosed headboxes, extra-large shades, fascias, open roll, and linked 7" motorization.





FASCIA TOP



5". 6"

DUAL

CONSISTENCY

Contract Plus+ commercial-grade shading solutions ensure design consistency throughout your building and feature our superior quality, service, and installation guarantee.






PERFORMANCE TESTED

All of our shades are end-of-line tested to ensure the highest level of quality and customer satisfaction.

AUTOMATION

For full automation, the Contract+ Shade can be controlled with our Eclipse sun sensor or any of our other automation products available.





CUSTOM OPTIONS

POWDER COATED

Providing a protective layer with polyester or epoxy powder. Get the satisfaction of your system looking new and protected.

ANODIZED

Appedizing is an electrochemical process that converts the metal surface into a decorative, durable, corrosion-resistant, anodic oxide finish.

YEAR WARRANTY | * CONTACT A SALES REP FOR DETAILED WARRANTY INFO.



INTERIOR EXTERKOR

CAPABILITIES

The Contract Series is ideal for facilities and rooms where light and privacy are a concern. When combined with a blackout shade the contract series encompasses all edges of the fabric providing no visual line of sight into the space. Provide any room with a stylish and functional contract series roller shade to significantly reduce light and glare when using projectors or television. The Contract Series system was also designed to allow shades to be integrated into the ceiling for concealment above the drop ceiling.

CHOOSING THE RIGHT FABRIC

When choosing the fabric for your space, it's important to identify your main sun issues. The two most common issues are glare and heat gain and often times it's important to consider preserving the view through as well. Identifying these concerns will help narrow your fabric choices so your roller shade fabric provides optimum relief to make your space more comfortable.

DARK FABRICS

A darker colored fabric is ideal when glare control and view through are a necessity. Dark colored fabrics transmit less light which in return has a lower surface brightness and reflectivity. When preserving outdoor views is important, dark fabrics are the most ideal option.

DUPLEX FABRICS

Duplex fabrics are an ideal solution when both heat gain and glare are issues. The light color faces outside to reflect sunlight and reduce heat gain. The darker color faces the interior and preserves view-through while also reducing glare. Utilizing the benefits of both light and dark colors, this fabric is the perfect solution for sun control.

LIGHT FABRICS

A lighter colored fabric will reflect sunlight and in turn will absorb less heat, lowering the heat gain in the space. Light colored fabrics are ideal for facades that experience intense UV rays and harsh sunlight.





***CONTACT OUR SALES EXPERTS FOR MORE FABRIC INFORMATION**

OUR COMPANY

Roll A Shade[®] has been manufacturing, installing and servicing window shades for 35 years. Our superior reputation spans all industries with the highest expertise in restaurant, convenience, financial, grocery and retail.

SPECIALIZING IN COMMERCIAL ROLLER SHADES

MANUAL SHADES & MOTORIZED SHADES | INTERIOR & EXTERIOR

THREE - SIXTY EXPERIENCE

Roll A Shade[®] products come with a three-sixty service guarantee. We are with you from the first measurement through the lifetime of your shade system.



HEADQUARTERS & WEST COAST MANUFACTURING

12101 Madera Way
Riverside, CA 92503
rollashade.com
TF 1.888.245.5077
P 951.245.5077

CANADIAN SALES & ENGINEERING

7240 Woodbine Ave. Suite 215 Markham, ON L3R 1A4 rollashade.ca

EAST COAST MANUFACTURING

3117 NW 25th Ave. Pompano Beach, FL 33069

Q ROLL A SHADE

CONTACT